

Compact RFI Line Filter with DC Inlet Connection

DA Series

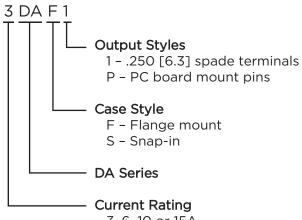


UL Recognized CSA Certified TUV Certified

DA Series

- General purpose line filters for DC applications up to 125VDC.
- Compact with a 3-pin inlet connector
- Available in 3, 6, 10 and 15A versions
- Flange mount with 1/4" or PCB terminals
- Mates with a standard MOLEX* connector (HCS Series)

Ordering Information



3, 6, 10 or 15A

Available Part Numbers

3DAF1	10DAF1
3DAS1	10DAS1
3DAFP	10DAFP
6DAF1	15DAF1
6DAS1	15DAS1
6DAFP	15DAFP

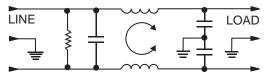


Specifications

Hipot rating (one minute): Line to Ground: LIne to Line:	2250 VDC 1450 VDC
Rated Voltage (max):	125 VDC
Rated Current:	3 to 15A
Operating Ambient Temperature Range	

(at rated current I_r): In an ambient temperature (T_a) higher than +55°C the maximum operating current (I_o) is calculated as follows: $I_o = I_r \sqrt{(85-Ta)/45}$

Electrical Schematic



Accessories



GA310 – (shown above) Pre-assembled connector housing and terminals with three 36" long 18 gauge wires to mate with DA Series filters

MOLEX* connector part numbers:

03-12-1036	Connector housing for DA Series
18-12-1222	Female terminals (3 per connector)

*MOLEX is a trademark of MOLEX Incorporated

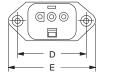


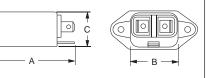
Compact RFI Line Filter with DC Inlet Connection (continued)

DA Series

Case Styles

DAF1

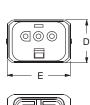


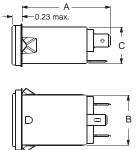


Typical Dimensions:

Load Terminals (2): Ground Terminal (1): Mounting Holes (2): .250 [6.3] with .07 [1.8] Dia. hole .250 [6.3] with .07 x .16 [1.8 x 3.8] slot .187 ± .008 [4.75 ± .20] Dia. 90° countersunk for # 4 flathead screw

DAS1





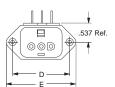
.250 [6.3] with .07 [1.8] Dia. hole

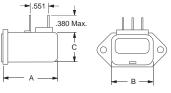
.250 [6.3] with .07 x .16 [1.8 x 3.8] slot

Rear View

Typical Dimensions: Load Terminals (2): Ground Terminal (1):

DAFP

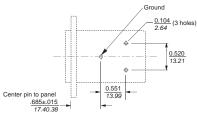




Typical Dimensions: Pins (3):

Mounting Holes (2):

PC Board Layout



.031 x .06 ± .003

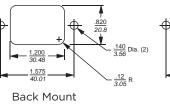
 $0.187 \pm .008$ [4.75 $\pm .20$] Dia. 90° countersunk for #4 flathead screw

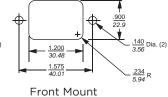
Case Dimensions

Part No.	А	В	С	D	Е	
	(max.)	(max.)	(max.)	<u>±.010</u> ±.25	(max.)	
DAF1	2.15	1.12	0.81	1.575	1.98	
	54.61	28.45	20.57	40.01	50.29	
DAS1	1.98	1.10	0.81	0.96*	1.41	
	50.29	27.94	20.57	24.38	35.81	
DAFP	1.54	1.12	0.81	1.575	1.98	
	39.12	28.45	20.57	40.01	50.29	
			*Rep	presents max	. dimension	

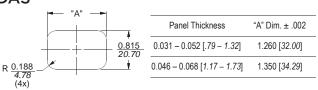
Recommended Panel Cutouts







DAS



Performance Data

Minimum Insertion Loss

Measured in closed 50 Ohm system

Common Mode / Asymmetrical (Line to Ground)

			-								
Current	Frequency – MHz										
Rating	.05	.1	.15	.5	1	3	5	10	30	100	200
3A	6	9	11	26	41	48	52	55	46	22	16
6A	2	4	6	18	30	37	42	48	42	-	-
10A	-	1	4	8	17	25	30	36	38	21	11
15A	-	-	-	3	5	13	19	25	29	10	14

Differential Mode / Symmetrical (Line to Line)

	-	,	. 5				-		- /		
Current		Frequency – MHz									
Rating	.05	.1	.15	.5	1	3	5	10	30	100	200
3A	-	4	7	16	18	37	47	50	43	31	36
6A	-	4	7	19	21	27	40	53	41	-	-
10A	2	4	6	17	22	23	32	48	38	30	26
15A	-	-	2	17	19	29	33	37	37	31	28

Dimensions are in inches and millimeters unless otherwise specified. Values in italics are metric equivalents. Dimensions are shown for reference purposes only. Specifications subject to change.