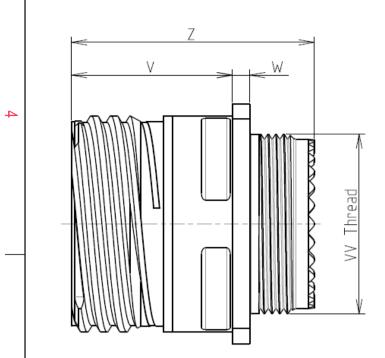
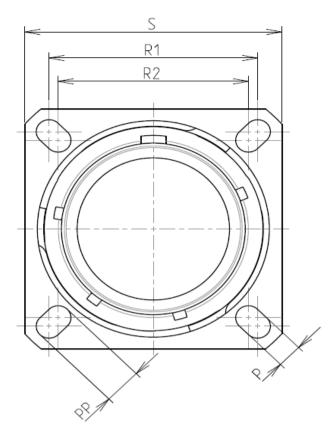
т	D	г	п –		0
			·	·	







Keying Shown as example

## CHARACTERISTICS

ω

-

SHELL SIZE: 23

PLATING : Z = Black Zinc Nickel

Н

-Standard : Based on MIL-DTL-38999 Series III

	-Shell Material	: Aluminium			
	-Shell Plating	: Black Zinc Nickel			
	-Insulator	: Thermoplastic			
	-Contacts	: Copper Alloy			
	-Seals & Grommet	: Silicon Elastomer			
N	-Contact Plating	: Gold over copper Alloy 0.8µm minimum			
	-Durability	: 500 Mating cycles			
	-Delivered with Souriau contacts and Accessories				
	-Temperature Range	- 65℃ to +175℃			
	-Salt Spray	: 500 hours			
	-Mass	: 42.61 g ± 10%			


Connector dimension			
Dim	Nominal		
Р	3.91±0.2		
PP	6.15±0.2		
R1	34.93		
R2	31.75		
S	42.9±0.3		
V	20.07+0/-1.25		
W	2.1/3.2		
Z	31.5 Max		
VV THREAD	M34x1-6g		

D	0	D D	A			
				4		
LAYOUT SHOWN AS EXAMPLE						
SOURIAU shall not be liable for any non-conformity or damage due to a use of the Products which does not comply with the Specifications issued by either of the Parties or by a third party (professional recommendation, technical notice.)						
FR   Not Listed     PN: 8D023Z53AN						
A 23-09-2016 ISS DATE Designed By:	First Release Latest modification - by Date:		CUSTOMER DRAWING	MOD N°		
TITLE Aluminium Receptacle 8D series						
NA     Image: Tolerances:       ±		NPRDS / PROJECT <b>859</b> This document is the pro	pperty of 1			
SOURIAU         SOURIAU         SOURIAU           it must not be reproduced of communicated without permised         it must not be reproduced of communicated without permised			iced or			
A3		JRIAU DRG N° 023Z53AN-C		1/2		
D	С	В	A	·		

## 8D 0 23 Z BASIC SERIES: -SHELL TYPE : Square Flange Receptacle CONTACT TYPE : Standard Crimp Contact

G

F



Е

	т	۵	н <b>т</b>	m	D	0
		Contact Layout				SQUARE FLANGE RECEPTACIE (TY)
4	×	$\begin{array}{c ccccccccccccccccccccccccccccccccccc$				SQUARE FLANGE RECEPTACLE (TY) REAR MOUNTING
	Contact Locatio position X-axis ID (mm) A +.112 (2.84)	Y-axis (mm)         Contact position ID (mm)         X-axis (mm)         Y-axis (mm)           +.455 (11.56) <u>e</u> 225 (5.72)        260 (6.60)				
 ى	$\begin{array}{ccc} C & +.336 (8.53) \\ \hline D & +.450 (11.43) \\ \hline E & +.450 (11.43) \\ \hline F & +.450 (11.43) \\ \hline G & +.336 (8.53) \\ \hline H & +.225 (5.72) \\ \hline J &225 (5.72) \\ \hline K &336 (8.53) \\ \hline L &450 (11.43) \\ \hline M &450 (11.43) \\ \hline N &450 (11.43) \\ \hline P &336 (8.53) \\ \hline R &225 (5.72) \\ \hline S &112 (2.84) \\ \hline T & +.000 (0.00) \\ \end{array}$	$\begin{array}{c ccccccccccccccccccccccccccccccccccc$				
	Contact position ID         Locatio X-axis (mm)           W         +.336 (8.53)           X         +.336 (8.53)           Y         +.336 (8.53)           Z         +.336 (8.53)           a         +.225 (5.72)           y         +.112 (2.64)           y         +.000 (0.00)	+260 (6.60) AA112 (2.84) +.195 (4.95 Contacts (Insert arrangement 23-53)				
	size no. cont	ber of Size Service Contact Supersed tacts contacts rating location 53 20 I All MS20056-5				SOURIAU shall not due to a use of the Specifications is (profession)
D						PN
					A ISS Design	23-09-2016 First Release DATE Latest modification ed By: Date:
					SCA	
					SO	URIAU WWW.S
					FOR	
L	Н	G	F	E	D	С

